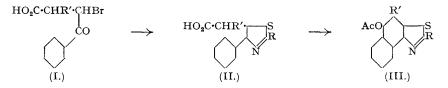
118. Polycyclic Thiazoles.

By Edward B. KNOTT.

The β -bromo-derivatives of β -benzoylpropionic acid and of β -benzoylisobutyric acid condense with thioamides to give substituted 4-phenylthiazole-5-acetic acids (II). On cyclisation with acetic anhydride (II) gives derivatives of 4'-hydroxynaphtha-1': 2': 4: 5-thiazole (III). When R = Me, (II) also gives 4'-hydroxy-3'-acetyl-2-methylnaphtha-1': 2': 4: 5-thiazole (X) as by-product. Similar reactions with β -bromo- β -1- and β -bromo- β -2naphthoylpropionic acids yield derivatives of 1'-hydroxyphenanthra-4': 3': 4: 5-thiazole (V) and 4'-hydroxyphenanthra-1': 2': 4: 5-thiazole (VII) respectively, and β -bromo- β -2-thienoylpropionic acid gives substituted 4'-hydroxythionaphtheno-7': 6': 4: 5-thiazoles (IX).

ALL the well-known methods for the preparation of thiazoles containing a condensed carbocyclic or heterocyclic system are based on the final thiazole ring formation from intermediates containing the other desired rings (Jacobson, *Ber.*, 1885, **20**, 1895; Hugershoff, *Ber.*, 1903, **36**, 3121; Hofmann, *Ber.*, 1880, **13**, 1236, etc.). These methods are general for the production of 2-substituted polycyclic thiazoles which are useful as intermediates for photographic sensitising dyes. They suffer, however, from the disadvantage that low yields are obtained when the molecule becomes complex. The following method differs from the above in that the thiazole ring is first formed by a normal Hantzsch condensation, followed by an intramolecular cyclisation to a condensed system, giving, in good yield, a variety of polycyclic thiazoles containing a hydroxyl group in the carbocyclic ring which is fused to the thiazole ring. The simplest polycyclic thiazole which can be pro-

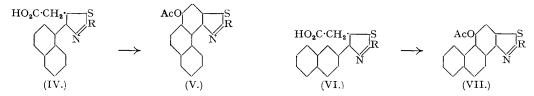
The simplest polycyclic thiazole which can be prepared by this method is a β -naphthathiazole. β -Bromo- β -benzoylpropionic acid (1; R' = H) condensed with various thioamides to give 2-substituted 4-*phenyl*-*thiazole-5-acetic acid* (II; R' = H). This acid was also obtained from its *methyl* ester prepared from methyl β -bromo- β -benzoylpropionate. On treatment of compounds of type (11; R' = H) with acetic anhydride and sodium acetate they readily underwent an intramolecular ring-closure to give 2-substituted 4'-acetoxynaphtha-1': 2': 4: 5-thiazoles (III). In cases where R = Me a by-product, which will be described later, was isolated



from the cyclisation reaction mixture. The thioamides used were thiourea and thioacetamide, which yielded thiazoles where $R = NH_2$ and Me respectively. An extension of the Hantzsch synthesis employing S-alkyldi-thiocarbamates (Buchman, Reims, and Sargent, *J. Org. Chem.*, 1941, 6, 764) was also applied and gave substances where R = S-alkyl.

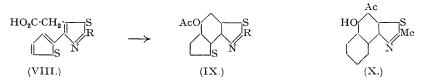
The generality of this reaction for the preparation of β -naphthathiazoles containing substituents in the benzene ring not forming part of the thiazole ring was shown by commencing with substituted β -benzoyl-propionic acids. By commencing with β -bromo- β -benzoyl isobutyric acid (I; R' = Me), 3'-methyl- β -naphthathiazoles were obtained.

Extending the reaction to β -bromo- β -1- and β -bromo- β -2-naphthoylpropionic acids, 4-1'- and -2'-naphthylthiazole-5-acetic acid derivatives (IV and VI) were prepared, which were cyclised respectively to 2-substituted 1'-acetoxyphenanthra-4': 3': 4: 5-thiazoles (V) and 4'-acetoxyphenanthra-1': 2': 4: 5-thiazoles (VII).



Cyclisation of (IV) can lead only to (V), but (VI) can, theoretically, give (VII) by closure at the 1'-carbon atom, or an anthrathiazole by closure at the 3'-carbon atom. One product only was obtained which was shown to be (VII) by removing the acetyl group and subjecting the purified phenol to a zinc dust-hydrogen distillation. The distillate consisted chiefly of phenanthrene. This exclusive phenanthrene formation is analogous to the sole formation of ketotetrahydrophenanthrene on cyclisation of β -2-naphthylbutyric acid (Schroeter, Müller, and Huang, *Ber.*, 1929, **62**, 645; Haworth, J., 1932, 1125).

The formation of tricyclic thiazoles containing a second heterocyclic nucleus was also achieved by this method. β -Bromo- β -2-thienoylpropionic acid was converted into derivatives of 4-(2'-thienyl)thiazole-5-acetic acid (VIII), which were cyclicised very smoothly to 2-substituted 4'-hydroxythionaphtheno-7': 6': 4: 5-thiazoles (IX).



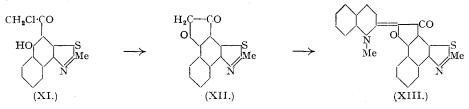
The conditions necessary for good yields of the primary thiazoles vary considerably and the methods described are the best of a great number of experiments. In general the yields fall in the direction $R = NH_2 \longrightarrow CH_3 \longrightarrow S$ -alkyl. In many cases the addition of sodium carbonate during the condensation increases the yield of base. The period of reflux of the acids necessary for complete cyclisation was much longer for the 4-phenylthiazole-5-acetic acid derivatives than for the corresponding -5-propionic acids or 4-naphthyl or 4-thienyl analogues.

All the acetates were very easily hydrolysed within seconds by cold aqueous-alcoholic sodium hydroxide. Where R = Me or S-alkyl the parent hydroxy-thiazoles were isolated and characterised as ethers. Where R = NHAc the free hydroxy-base is readily oxidised in the atmosphere. All the hydroxy-thiazoles reduce silver nitrate and in caustic alkaline solution will function as photographic developing agents. Attempts to remove the hydroxyl group by zinc dust-hydrogen distillation caused destruction of the thiazole ring.

The by-product from the cyclisation of 4-phenyl-2-methylthiazole-5-acetic acid was isolated from the methyl

alcohol washings and recrystallisation liquors of the primary cyclisation product. It is the acetate of 4'-hydroxy-3'-acetyl-2-methylnaphtha-1': 2': 4: 5-thiazole (X). Hydrolysis gave the yellow hydroxy-ketone (X), which is distinguished by its intense green fluorescence to ultra-violet light. It can thus be readily detected if contaminating the 3'-unsubstituted product, which does not fluoresce to the same light. It differs considerably from the latter substance by having a much lower melting point, by its solubility in aqueous sodium carbonate or ammonia and by its non-reducing properties. The latter difference is not due to the occupation of the 3'-position per se, since the 3'-methyl analogue does reduce silver nitrate; it is attributed rather to the resonance of the o-hydroxy-ketonic system, which retains more firmly the electron normally lost on oxidation. This resonance also gives the substance its colour. Its salts give a deep yellow solution which is analogous to the yellow salts of the almost colourless 2-acetyl-1-naphthol (Witt, Ber., 1888, 21, 821). The formation of (X) and the latter compound appear to depend on the same type of reaction, *i.e.*, heating a phenol and acetic acid in the presence of dehydrating agents.

The identity of (X) was shown by a Fries rearrangement of (III; R = Me, R' = H) and by the following. 4'-Hydroxy-2-methyl-β-naphthathiazole condensed with acetyl chloride or acetic anhydride in nitrobenzene under the influence of aluminium chloride to give (X). Chloroacetyl chloride also reacted under like conditions, introducing the chloroacetyl group, presumably in the same position as the acetyl group. The chloroacetyl derivative (XI), characterised as its acetate, lost hydrogen chloride on treatment with aqueous sodium carbonate, giving a solid which, from its properties can only be 3'-keto-2-methylbenzcoumarano-5':4':4:5thiazole (XII).



In alcoholic sodium hydroxide or ethoxide, solutions of (XII) rapidly develop an intense red colour characteristic of simpler coumaranones (Fries and Finck, Ber., 1908, 41, 2271; Fries and Pfaffendorf, Ber., 1910, 43, 213). The reactive methylene group of the coumaranone ring coupled readily with 2-methylthioquinoline methiodide to give the dye (XIII). An alcoholic solution of (XII) shows an intense blue fluorescence to ultraviolet light. At pH 1·1 this changes to white and below pH 1·0 to an intense yellow. It may therefore be of use as a fluorescent indicator. Standard solutions at these low pH values lose their fluorescing properties after a time.

EXPERIMENTAL.

(Microanalyses are by Drs. Weiler and Strauss, Oxford : m. p.'s are not corrected.) β -1- and β -2-Naphthoylpropionic Acids.—The procedure of Haworth (J., 1932, 1124) was used, but by increasing the amount of solvent nitrobenzene by 25% a complete separation of the isomers was obtained on decomposing the Friedel-

amount of solvent introdenzele by 25_{70} a complete separation of the isomer was obtained on decomposing the relative Crafts reaction mixture. The β -2-isomer was precipitated as a solid, and the β -1-isomer remained in the nitrol enzene layer, from which it was extracted by aqueous sodium carbonate. The isomers were thus obtained in equal yield. β -Bromo-acids.—The acid (250 g.; 1 mol.) was dissolved in hot chloroform (2 l.), and bromine (5 c.c.) added. Heating was continued until the bromine was absorbed. The remainder of the bromine (1 mol. in all) was then readily absorbed without further heating. The chloroform solution was washed four times with water, dried, and the solvent removed. The acid was usually left as an oil which crystallised on addition of carbon disulphide.

 β -Bromo- β -1-naphthoylpropionic acid crystallised almost completely during the washing process. Unless otherwise stated, all the acids were recrystallised from carbon disulphide. For other such bromo-acids see Bougault (Ann. Chim., 1908, **15**, 464).

				% E	sr.
β -Bromopropionic acid.	Crystal form.	М. р.	Formula.	Found.	Required.
β -4-Methylbenzoyl	Flat needles	$122 - 124^{\circ}$	C ₁₁ H ₁₁ O ₃ Br	29.35	29.5
β -4-Ethylbenzoyl	Pale yellow oil ^a		$C_{12}H_{13}O_{3}Br$	27.8	28.0
β -4-isoPropylbenzoyl	Irregular ^a	73 - 75	$C_{13}H_{15}O_{3}Br$	27.4	26.7
β -2: 4-Dimethylbenzoyl	Needles	98.5	$C_{12}H_{13}O_{3}Br$	28.15	28.0
β-4-Chlorobenzoyl	Needles	115 - 116	C ₁₀ H ₂ O ₂ ClBr	39·4 (Hal)	39.6
β -4-Ethoxybenzoyl	Needles	130	$C_{12}H_{13}O_4Br$	26.5	26.55
β -1-Naphthoyl	Silky needles ^b	172 - 173	$C_{14}H_{11}O_{3}Br$	26.35	26.0
β-2-Naphthoyl	Needles ^b	133 - 135	$C_{14}H_{11}O_{3}Br$	26.2	26.0
β-2-Thienoyl	Prisms	127 - 128	C₃H ₇ Ô₃BrS	30.25	30.4
β-4-Chlorobenžoyl β-4-Ethoxybenzoyl β-1-Naphthoyl β-2-Naphthoyl	Needles Silky needles ^b Needles ^b	$130 \\ 172 - 173 \\ 133 - 135$	$C_{10}H_{8}O_{3}ClBr$ $C_{12}H_{13}O_{4}Br$ $C_{14}H_{11}O_{3}Br$ $C_{14}H_{11}O_{3}Br$	$\begin{array}{c} 39.4 \ (\text{Hal}) \\ 26.5 \\ 26.35 \\ 26.2 \end{array}$	$ \begin{array}{r} 39.6 \\ 26.55 \\ 26.0 \\ 26.0 \\ 26.0 \\ \end{array} $

a, from ligroin; b, from benzene.

 β -Bromo- β -benzoylisobutyric Acid.— β -Benzoylisobutyric acid (Oppenheim, Ber., 1901, 34, 4228) was brominated as for the propionic acids, giving the required acid as tiny needles, m. p. 163°, from chloroform-ligroin (Found : Br, 29-25. $C_{11}H_{11}O_3Br$ requires Br, 29.5%).

Methyl β -bromo- β -benzoylpropionate was obtained similarly as an oil which decomposed on attempted vacuum distillation.

Condensations with Thiourea.—The acid (1 g.-mol.), thiourea (1 g.-mol.), and isopropyl alcohol (500 c.c.) were boiled for 15 minutes, anhydrous sodium carbonate (0.5 g.-mol.) added, and heating continued until the evolution of carbon

dioxide had ceased. The precipitation of the base was completed by addition of water. Crystallisations were from alcohol or aqueous alcohol. The yield was 90-98%.

inothiazole-5-acetic acid.	Crystal form.	М. р.	Formula.	Found, %.	Required, %.
4-Phenyl	Needle rosettes	$230-231^{\circ}$	$C_{11}H_{10}O_2N_2S$	C, 56·45	56.4
					4.3
				N, 11·8	11.95
4-(4'-Methylphenyl)	Threads	224	$C_{12}H_{12}O_{2}N_{2}S$	N, 10·75	10.65
4-(1'-Naphthyl)	Yellow grains	258 - 259	$C_{15}H_{12}O_{2}N_{2}S$	S, 11·1	11.3
4 - (2' - Naphthyl)	Colourless grains	255 - 256	$C_{15}H_{12}O_{2}N_{2}S$	N, 10·05	9.85
	Ū			S. 11.6	11.3
4-(2'-Thienyl)	Irregular	202 - 203	$\mathrm{C_9H_8O_2N_2S_2}$	S, 24·9	$24 \cdot 8$
	4-Phenyl 4-(4'-Methylphenyl) 4-(1'-Naphthyl) 4-(2'-Naphthyl)	4-PhenylNeedle rosettes4-(4'-Methylphenyl)Threads4-(1'-Naphthyl)Yellow grains4-(2'-Naphthyl)Colourless grains	4-PhenylNeedle rosettes230-231°4-(4'-Methylphenyl)Threads2244-(1'-Naphthyl)Yellow grains258-2594-(2'-Naphthyl)Colourless grains255-256	$ \begin{array}{llllllllllllllllllllllllllllllllllll$	$\begin{array}{cccccc} 4-Phenyl & {\rm Needle\ rosettes} & 230-231^{\circ} & {\rm C}_{11}{\rm H}_{10}{\rm O}_2{\rm N}_2{\rm S} & {\rm C,\ 56\cdot45} \\ & {\rm H,\ 4\cdot4} \\ {\rm H,\ 4\cdot4} \\ {\rm N,\ 11\cdot8} \\ 4-(4'-Methylphenyl) & {\rm Threads} & 224 & {\rm C}_{12}{\rm H}_{12}{\rm O}_2{\rm N}_2{\rm S} & {\rm N,\ 10\cdot75} \\ 4-(1'-Naphthyl) & {\rm Yellow\ grains} & 258-259 & {\rm C}_{15}{\rm H}_{12}{\rm O}_2{\rm N}_2{\rm S} & {\rm S,\ 11\cdot1} \\ 4-(2'-Naphthyl) & {\rm Colourless\ grains} & 255-256 & {\rm C}_{15}{\rm H}_{12}{\rm O}_2{\rm N}_2{\rm S} & {\rm N,\ 10\cdot05} \\ {\rm S,\ 11\cdot6} \end{array}$

a-5-(2-Amino-4-phenylthiazole)propionic acid (II; R = NH₂, R' = Me) formed a white powder, m. p. 240° from isopropyl alcohol in 83% yield (Found : S, 12.65. C₁₂H₁₂O₂N₂S requires S, 12.9%). Methyl 2-amino-4-phenylthiazole-5-acetate formed pale yellow prisms, m. p. 167—168°, from ethyl alcohol in 87% yield (Found : S, 12.6. C₁₂H₁₂O₄N₂S requires S, 12.9%). Condensations with Thioacetamide.—(a) 4-(2'-Thienyl)-2-methylthiazole-5-acetic acid. β-Bromo-β-2-thienoylpropionic acid (13.15 g.; 0.05 mol.), thioacetamide (3.75 g.; 0.05 mol.), and cold isopropyl alcohol (50 c.c.) were shaken until the solid had dissolved and left for 24 hours. A mass of crystals of the hydrobromide separated. The base (10 g.) formed colourless needle clusters, m. p. 158—159°, from benzene (Found : S, 26.8. C₁₀H₉O₂N₂ requires S, 26.8%).
(b) β-Bromo-β-aroylpropionic acid (1 g.-mol.), thioacetamide (1 g.-mol.), and isopropyl alcohol (500 c.c.) were heated to 50°. Heat was evolved but the temperature was kept below 65° by cooling. After the reaction mixture had cooled to 40° (1-2 hours), anhydrous sodium carbonate (0.5 g.-mol.) was added with good shaking, and the mixture left for 1-2 days. In most cases the base crystallised. It was then diluted with water, a little dilute hydrochloric acid added, and the solid collected after 2 hours. It was shaken with ether to remove any oil and recrystallised from methyl or ethyl alcohol. alcohol.

2-Methylthiazole-5-acetic acid.	Crystal form.	М.р.	Yield, %.	Formula.	Found, %.	Required, %.
4-Phenyl	Thick needles	$202-203^{\circ}$	93.5	$C_{12}H_{11}O_2NS$	C, 61·7	61.75
-					H, 4·8	4.75
					S, 13·7	13.75
4-(4'-Methylphenyl)	Cubes or needles	200 - 202	90	$C_{13}H_{13}O_{2}NS$	S, 13·3	13.0
4-(4'-Ethylphenyl)	Flat cream needles	155	60	$C_{14}H_{15}O_{2}NS$	S, 12.5	12.3
4-(4'-isoPropylphenyl)	Flat cream needles	173 - 174	74	$C_{15}H_{17}O_{2}NS$	S, 11·5	11.65
4-(2':4'-Dimethylphenyl)	Needles	189 - 190	86	$C_{14}H_{15}O_{2}NS$	S, 12·1	12.3
4-(4'-Chlorophenvl)	Short needles	200 - 204	91	C ₁₉ H ₁₀ O ₉ NClS	S, 12.2	12.0
4 - (1' - Naphthyl)	Needles	212 - 213	43	C ₁₆ H ₁₃ O ₂ NS	C, 67.5	67.8
				10 10 1	H, 4.6	4.65
					S. 11.35	11.35
4-(2'(-Naphthyl)	Irregular	226 - 229	68	$\mathrm{C_{16}H_{13}O_2NS}$	S, 11·2	11.35

4-(4'-Methoxyphenyl)-2-methylthiazole-5-acetic Acid.—On recrystallisation the first crop (45% yield), m. p. 189—190°, showed a weak white fluorescence in ultra-violet light (Found : S, 12.2. $C_{13}H_{13}O_3NS$ requires S, 12.2%). The second crop (43% yield), m. p. 171—179°, fluoresced intensely blue-green in ultra-violet light and reverted to the higher melting form on recrystallisation (Found : S, 12.2%).

4.(4'-Ethoxy/phenyl)-2-methyllhiazole-5-acetic Acid.—The first crop on recrystallisation formed needles, m. p. 188—190° (12% yield) (Found : S, 11·4. $C_{14}H_{15}O_3NS$ requires S, 11·6%). The second crop (73% yield) formed large glassy crystals, m. p. 169—190°, with a bright green fluorescence in ultra-violet light, reverting to needles, m. p. 188—190°,

 crystals, m. p. 169-190, with a bight given indetective in utraviolet light, reversing to necess, m. p. 173-170, on recrystallisation (Found : S, 11.45%).
 a.5-(4-Phenyl-2-methylthiazole)propionic Acid.—It formed hard, glinting needle rosettes, m. p. 172—173°, in 10% yield (Found : S, 12.95. C₁₃H₁₃O₂NS requires S, 12.95%).
 Condensations with S-Alkyldithiocarbamates.—(a) The bromo-acid (1 g.-mol.) and alkyldithiocarbamate (1 g.-mol.) were dissolved by shaking at room temperature in isopropyl alcohol (1 l.), left for 48 hours, and water then added to react the solution of the provide of the properties of the constant of the provide of the provide of the properties of the provide of the properties of the provide of the p precipitate the base as an oil, which usually solidified on standing. It was crystallised from benzene-light petroleum or aqueous alcohol. S 0/

Thiazole-5-acetic acid.	Crystal form.	М. р.	Yield, %.	Formula.	Found.	, %. Required.
2-Methylthio-4-phenyl	Needle rosettes	145°	39	C ₁₂ H ₁₁ O ₂ NS ₂	$24 \cdot 25$	24.2
2-Ethylthio-4-phenyl	Fine needles	116	23	$C_{13}H_{13}O_2NS_2,H_2O$	21.55	21.5
2-Methylthio-4-(4'-methylphenyl)	Needles	176	38	$C_{13}H_{13}O_2NS_2$	22.55	22.95
2-Methylthio-4-(2'-naphthyl)	Needles or prisms	154	42	$C_{16}H_{13}O_2NS_2$	$20 \cdot 4$	20.35

(b) 2-Methylthio-4-(1'-naphthyl)thiazole-5-acetic Acid .-- The reactants were heated to 60°, and anhydrous sodium (0) 2-neutry into +(1 - nepany) mission-o-active neutrino neutrino voice neutration with neutrino to 0, and annythous solution carbonate (0.5 g.mol.) added to the solution, which was then left for 48 hours. When the carbonate addition was omitted the brono-acid crystallised on cooling. The base was precipitated with water and crystallised from benzene. It formed light needle clusters, m. p. 125° (Found : S, 20.55. $C_{16}H_{13}O_2NS_2$ requires S, 20.35%). Cyclisation.—The acid (10 g.), and ydrous sodium acetate (2.5 g.), and acetic anhydride (40 c.c.) were refluxed. The descention of the acetic acid provides a solution of the descent of the acetic active refluxed.

Cytusation.— The actor (10 g.), annyurous sodium acetate (2.5 g.), and acetic anhydride (40 c.c.) were refluxed. The 4-phenylthiazole-acetic acids required 3 hours, the 4-naphthyl analogues 5—30 minutes depending on R, the 4-thienyl analogue 30 minutes and where R' = Me, 10—30 minutes. Where $R = NH_2$ in all cases the cyclisation product crystallised during the refluxing. The reaction mixture was diluted with acetic acid (10 c.c.) and poured into water (250 c.c.). The resultant solid was washed with methyl alcohol and recrystallised from the same solvent. The washings and crystallisation liquors contained the by-product. Where $R = NH_2$ the yields were about 90%, where R = Me, 50-70% and when R = S-alkyl, 30-40%.

The acetates were hydrolysed by dissolving them in hot or cold alcohol and adding an excess of cold, aqueous 2N-sodium hydroxide. After a few seconds the whole was diluted with water, and the clear solution aciditied. The hydroxy-thiazoles were crystallised from methyl or ethyl alcohol. The ethers were obtained by treatment of the phenols at 60° with alkaline alkyl sulphates and crystallised from methyl alcohol.

 $2 \cdot$

[1945]

Knott: Polycyclic Thiazoles.

	5.5				
Naphtha-1' : 2' : 4 : 5-thiazoles. 2-Acetamido-4'-acetoxy-	Crystal form, Pale yellow needles	M. p. 286°	Formula. $C_{15}H_{12}O_3N_2S$	Found, %. C, 60·15 H, 4·3	Required. 59·95 4·05
2-Acetamido-4'-acetoxy-6'-methyl 4'-Acetoxy-2-methyl-	Cream plates Long cream needles	$286 \\ 140 - 141$	C ₁₆ H ₁₄ O ₃ N ₂ S C ₁₄ H ₁₁ O ₂ NS	N, 9·35 N, 8·8 C, 65·55	9·35 8·9 65·35
4'-Hydroxy-2-methyl-	Yellow needles	252 (subl.)	C ₁₂ H ₉ ONS	H, 4·4 S, 12·35 C, 66·55	$4 \cdot 3 \\ 12 \cdot 45 \\ 66 \cdot 95$
4'-Methoxy-2-methyl-	Yellow prisms	100	C ₁₃ H ₁₁ ONS	H, 4·15 C, 68·2	$4 \cdot 2 \\ 68 \cdot 1$
4'-Ethoxy-2-methyl-	Yellow prisms	147 - 148	C.H.ONS	S. 12.95	13.2
4'-Benzoyloxy-2-methyl-	Long silky needles	169	$C_{10}H_{13}O_{0}NS$	S, 10·1 S, 12·0	10.05 11.8
4'-Acetoxy-2 : 6'-dimethyl- 4'-Hydroxy-2 : 6'-dimethyl-	Long silky needles Pale yellow needles	162 260 (decomp.)	$C_{15}H_{13}O_{2}NS$ $C_{13}H_{11}ONS$	$S_{12} = 12.0$ $S_{14} = 15$	$11.8 \\ 14.0$
4'-Methoxy-2: 6'-dimethyl-	Greenish plates	103 - 104	C ₁₄ H ₁₈ ONS	S, 13∙0 S, 13∙05	13.2
4'-Ethoxy-2 : 6'-dimethyl- 4'-Benzoyloxy-2 : 6'-dimethyl-	Pale yellow needles Silky needles	$121 - 122 \\ 162 - 163$	$C_{15}H_{15}ONS C_{20}H_{15}O_2NS$	S, 13∙05 S, 9∙6	$12.45 \\ 9.6$
4'-Acetoxy-2-methyl-6'-ethyl-	Silky needles	122.5	$C_{16}H_{15}O_{9}NS$	S, 11·25	11.25
4'-Hydroxy-2-methyl-6'-ethyl- 4'-Methoxy-2-methyl-6'-ethyl-	Flat needles Needle rosettes ^a	248 (decomp.) 65	$C_{14}H_{13}ONS C_{15}H_{15}ONS$	S, 13·45 S, 12·4	$13.2 \\ 12.45$
4'-Ethoxy-2-methyl-6'-ethyl-	Yellow needles	87	$C_{16}H_{17}ONS$	S, 11.5	11.8
4'-Acetoxy-2-methyl-6'-isopropyl- 4'-Hydroxy-2-methyl-6'-isopropyl-	Silky needles Flat yellow needles	$101 - 101 \cdot 5$ 231 (solid)	$C_{17}H_{17}O_2NS C_{15}H_{15}ONS$	S, 10·65 S, 12·35	10.7 12.45
4'-Methoxy-2-methyl-6'-isopropyl-	Pale yellow plates	63-64	$C_{16}H_{17}ONS$	S, 11·95	11.8
4'-Ethoxy-2-methyl- $6'$ -isopropyl- 4'-Acetoxy-2: $6'$: $8'$ -trimethyl-	Thick yellow needles Matted needles	91 181	$C_{12}H_{19}ONS$ $C_{16}H_{15}O_{2}NS$	S, 11∙5 S, 11•15	$11.25 \\ 11.25$
4'-Hydroxy-2: 6': 8'-trimethyl-	Yellow needles	198	$C_{14}H_{13}ONS$	S, 13·0	$11.25 \\ 13.2$
4'-Methoxy- $2:6':8'$ -trimethyl-	Colourless needles	91-92	$C_{15}H_{15}ONS$	S, 12·35	12.45
4'-Ethoxy-2 : 6' : 8'-trimethyl- 4'-Acetoxy-6'-methoxy-2-methyl-	Pale yellow plates Needles, threads	$131 \\ 161 - 162$	$C_{16}H_{17}ONS \\ C_{15}H_{13}O_{3}NS$	S, 12∙05 S, 11∙25	$\frac{11 \cdot 8}{11 \cdot 15}$
4'-Hydroxy-6'-methoxy-2-methyl-	Flat needles	257 (decomp.)	$C_{13}H_{11}O_{2}NS$	S, 13·15	13.1
4' : 6'-Dimethoxy-2-methyl- 6'-Methoxy-4'-ethoxy-2-methyl-	Thick needles Flat, pale yellow needles	$74 \\ 115 - 116$	$C_{14}H_{13}O_2NS C_{15}H_{15}O_2NS$	S, 12·3 S, 11·9	$\frac{12 \cdot 4}{11 \cdot 75}$
4'-Acetoxy-6'-ethoxy-2-methyl-	Flat, yellow needles	160 - 162	$C_{16}H_{15}O_{3}NS$	S, 10·5	10.65
4'-Hydroxy-6'-ethoxy-2-methyl- 4'-Methoxy-6'-ethoxy-2-methyl-	Tiny cream needles Pale yellow needles	243 (decomp.) 120—121	$C_{14}H_{13}O_{2}NS C_{15}H_{15}O_{2}NS$	S, 12∙0 S, 11∙55	$\frac{12 \cdot 3}{11 \cdot 75}$
4': 6'-Diethoxy-2-methyl-	Flat yellow needles	145 - 146	$C_{16}H_{17}O_{2}NS$ $C_{16}H_{17}O_{2}NS$ $C_{14}H_{10}O_{2}NCIS$	S, 11.25	11.75 11.15
6'-Chloro-4'-acetoxy-2-methyl-	Colourless threads Flat needles	209-210	$C_{14}H_{10}O_2NCIS$	S, 11·15	$11.0 \\ 12.85$
6'-Chloro-4'-hydroxy-2-methyl- 6'-Chloro-4'-methoxy-2-methyl-	Flat, pale yellow spikes	280 (decomp.) 134·5	$C_{12}H_{8}ONCIS$ $C_{13}H_{10}ONCIS$	S, 12·55 S, 12·25	12.85 12.2
6'-Chloro-4'-ethoxy-2-methyl-	Yellow needles	183.5	C ₁₄ H ₁₀ ONCIS	S, 11.65	11.55
4'-Acetoxy-2-methylthio- 4'-Hydroxy-2-methylthio-	Pale yellow plates Pale yellow needles	$\begin{array}{c} 143 \\ 255 \end{array}$	$C_{14}H_{11}^{12}O_2NS_2 C_{12}H_9ONS_2$	S, 22·0 S, 25·8	$\frac{22 \cdot 2}{25 \cdot 95}$
4'-Methoxy-2-methylthio-	Slender needles	110 - 111	$C_{13}H_{11}ONS_2$	S. 24.35	24.55
4'-Acetoxy-2-ethylthio- 4'-Hydroxy-2-ethylthio-	Colourless flakes Needles	$101 - 103 \\ 206$	$C_{15}H_{13}O_2NS_2 C_{13}H_{11}ONS_2$	S, 21·45 S, 24·55	$21 \cdot 15 \\ 24 \cdot 55$
4'-Acetoxy-2-methylthio-6'-methyl-	Yellow needles	155 - 156	$C_{15}H_{13}O_{2}NS_{2}$	S, 21·2	$21 \cdot 15$
4'-Hydroxy-2-methylthio-6'-methyl- 4'-Methoxy-2-methylthio-6'-methyl-	Yellow needles Needles	213 (subl.) 109—110	$C_{13}H_{11}ONS_{0}$	S, 24·45 S, 23·6	$24.55 \\ 23.3$
4'-Acetoxy- $2:3'$ -dimethyl-	Needle rosettes	171 - 172	$C_{14}H_{13}ONS_{2}$ $C_{15}H_{18}O_{2}NS$	S, 11.6	11.8
4'-Hydroxy-2 : 3'-dimethyl- 4'-Methoxy-2 : 3'-dimethyl-	Needles Pale yellow needles	$\substack{300\\91-92}$	$C_{13}H_{11}ONS$	S, 14·15	$14 \cdot 13 \cdot 2$
4'-Ethoxy-2: 3'-dimethyl-	Pale yellow needles	100-101	$S_{14}H_{13}ONS C_{15}H_{15}ONS$	S, 12·95 S, 12·35	$13.2 \\ 12.45$
2-Acetamido-6'-acetoxy-3'-methyl-	Asbestos-like needles	300	$C_{16}H_{14}O_{3}N_{2}S$	S, 10·25	10.25
Phenanthra-4': 3': 4:5-thiazoles (7	<i>21</i>	0700	CHONE	S 0.4	0.15
2-Acetamido-1'-acetoxy- 1'-Acetoxy-2-methyl-	Needles Flat needles	279° 167—169	${}^{\mathrm{C_{19}H_{13}O_{3}N_{2}S}}_{\mathrm{C_{18}H_{13}O_{2}NS}}$	S, 9·4 C, 70·2	$9 \cdot 15$ $70 \cdot 3$
			10 13 2	H, 4·1	4.25
1'-Hydroxy-2-methyl-	Pale yellow plates	250 (subl.)	C ₁₆ H ₁₁ ONS	S, 10∙6 S, 12∙35	$10{\cdot}45$ $12{\cdot}1$
1'-Methoxy-2-methyl-	Pale yellow needles	136—137	$C_1, H_{13}ONS$	S, 11·7	11.5
1'-Ethoxy-2-methyl- 1'-Acetoxy-2-methylthio-	Pale yellow flat needles Pale yellow flat needles	$144 - 145 \\ 128 - 129$	$C_{18}H_{15}ONS \\ C_{18}H_{13}O_2NS_2$	S, 11∙05 S, 19∙1	10.95 18.9
1'-Hydroxy-2-methylthio-	Yellow needles	162 - 164	$C_{16}H_{11}ONS_2$	S, 21.6	21.6
Phenanthra-1': 2': 4: 5-thiazoles (7)					
2-Acetamido-4'-acetoxy- 4'-Acetoxy-2-methyl-	Irregular ^ø Silky needles	$290 \\ 159.5$	${}^{\mathrm{C_{19}H_{14}O_{3}N_{2}S}}_{\mathrm{C_{18}H_{13}O_{2}NS}}$	S, 9·0 C, 70·1	9.15 70.3
1 11000000 2 11000090	Shiky needles	100 0	018111302110	H, 4·1	4.25
4'-Hydroxy-2-methyl-	Yellow needles	278-280	C ₁₆ H ₁₁ ONS	S, 10·5 S, 11·8	${10.45 \atop 12.1}$
4'-Methoxy-2-methyl-	Yellow needles	(subl.) 173	C ₁₇ H ₁₃ ONS	S, 11.45	11.5
4'-Ethoxy-2-methyl-	Yellow needles	177.5	C ₁₈ H ₁₅ ONS	S, 10.85	10.95
4'-Acetoxy-2-methylthio- 4'-Hydroxy-2-methylthio-	Threads Yellow needles	152 240 (subl.)	$C_{18}H_{13}O_2NS_2 C_{16}H_{11}ONS_2$	S, 18∙9 S, 21∙4	18.9 21.6
			-		

a, from aqueous alcohol; b, from acetic anhydride; c, from ligroin.

Naphtha-1': 2': 4: 5-thiazoles.	Crystal form.	М. р.	Formula.	Found, %.	Required.
Thionaphtheno-7': 6': 4: 5-thiazole	s (Type IX).				
2-Acetamido-4'-acetoxy	Flat cream needles	285 - 289	$C_{13}H_{10}O_{3}N_{2}S_{2}$	S, 21·25	20.95
4'-Acetoxy-2-methyl-	Pink needles °	$130 - 130 \cdot 5$	$C_{12}H_9O_2NS_2$	C, 54·7	54.7
				H, 3.35	3.55
4'-Hydroxy-2-methyl-	Needles	268 (subl.)	C ₁₀ H,ONS,	S, 24·35 S, 28·85	$24.35 \\ 29.0$
4'-Methoxy-2-methyl-	Plates	127.5 - 128	$C_{10}H_{0}ONS_{0}$	S. 27.5	$\frac{29.0}{27.25}$

4'-Acetoxy-3'-acetyl-2-methylnaphtha-1': 2': 4: 5-thiazole.—The methyl-alcoholic washings and crystallisation liquors from the primary cyclisation product of 4-phenyl-2-methylthiazole-5-acetic acid were concentrated and left for several days. The ketone separated and was recrystallised from methanol. It formed colourless needles, ni. p. 205°, in 20%

days. The *helone* separated and was recrystanced from methanol. It formed colourless needles, m. p. 205⁻, in 20% yield (Found: S, 10:55. C₁₆H₁₃O₃NS requires S, 10:7%).
4'-Hydroxy-3'-acetyl-2-methylnaphtha-1': 2': 4:5-thiazole (X).—(a) The above acetate was dissolved in hot spirit, and an excess of 2N-sodium hydroxide added. The deep yellow solution was immediately diluted with water, and the yellow *hetone* precipitated by acidifying with acetic acid. From methyl alcohol it formed yellow needles, m. p. 126—127° (Found: C, 65:25; H, 4·4; N, 5·6; S, 12:55. C₁₄H₁₁O₂NS requires C, 65:35; H, 4·3; N, 5·45; S, 12:45%).
(b) 4'-Hydroxy-2-methyl-β-naphthathiazole (0·5 g.), nitrobenzene (5 c.e.), acetyl chloride (0·2 g.) or acetic anhydride (0·3 g.), and aluminium chloride (1·0 g.) were mixed and heated on the steam-bath for 4 hours. Decomposition with hydrochoir acid gave yellow for solves of (X).

(0 b g.), and administration of the group of the field was obtained by extracting the nitrobenzene layer, dilute hydrochloric acid gave yellow flocks of (X). A further yield was obtained by extracting the nitrobenzene layer, diluted with ether, with aqueous sodium carbonate. The total yield was 0.35 g. From methyl alcohol it formed yellow needles, m. p. 126°, not depressed on admixture with (X) from (a). (c) (III; R = Me, R' = H) (0.5 g.), aluminium chloride (2.0 g.), and nitrobenzene (5 c.c.) were heated together on the steam, bath for 4 hours and the product (0.2 g.) isolated as for (b). It gave no depression in m. p. on admixture

the steam-bath for 4 hours, and the product (0.2 g.) isolated as for (b). It gave no depression in m. p. on admixture with the product from (a).

with the product from (a).
The 2: 4-dinitrophenylhydrazone formed scarlet needles from alcohol, m. p. 300° (Found: N, 15·7. C₂₀H₁₅O₅N₅S requires N, 16·0%), the hydrazone orange prisms, m. p. 173° (solid, and turned scarlet), from alcohol (Found: N, 15·2. C₁₄H₁₅O₅N₅S requires N, 15·5%), and the methyl ether pale yellow prisms, m. p. 113—114°, from methyl alcohol (Found: S, 12·05. C₁₅H₁₃O₂NS requires S, 11·8%).
4'-Acetoxy-3'-acetyl-2: 6'-dimethylnaphtha-1': 2': 4: 5-thiazole.—Cyclisation of 4-(4'-methylphenyl)-2-methylthiazole-5-acetic acid gave a 15% yield of the ketone. It formed cream needles, m. p. 216°, from alcohol (Found: S, 9·9. C₁₇H₁₅O₃NS requires S, 10·25%). The 2: 4-dinitrophenylhydrazone formed orange needles, m. p. 306°, from alcohol (Found: N, 14·35. C₂₃H₁₉O₆N₅S requires N, 14·2%).
4'-Hydroxy-3'-acetyl-2: 6'-dimethylnaphtha-1': 2': 4: 5-thiazole.—Obtained by hydrolysing the above acetate, it formed yellow needles, m. p. 165—166°, from methyl alcohol (Found: S, 11·6. C₁₅H₁₃O₂NS requires S, 11·85%).
4'-Hydroxy-3'-chloroacetyl-2-methylnaphtha-1': 2': 4: 5-thiazole.—Obtained by hydrolysing the above acetate, it formed yellow needles, m. p. 165—166°, from methyl alcohol (Found: S, 11·6. C₁₅H₁₃O₂NS requires S, 11·85%).
4'-Hydroxy-3'-chloroacetyl-2-methylnaphtha-1': 2': 4: 5-thiazole (XI).—Proceeding as for the preparation of (X) (b) but using chloroacetyl chloride. a solid was obtained on decomposing the reaction mixture. It could not be crystallised.

but using chloroacetyl chloride, a solid was obtained on decomposing the reaction mixture. It could not be crystallised. A portion was heated with acetic anhydride and anhydrous sodium acetate until the yellow colour had disappeared. The acetate was precipitated with water and formed silky needles, m. p. 170-171°, from alcohol (Found: S, 10·2. C₁₆H₁₂O₃NClS requires S, 10·4%). 3'-Keto-2-methylbenzcoumarano-5': 4': 4:5-thiazole (XII).--(XI), dissolved in hot 2N-sodium carbonate, gave a yellow solution, from which the coumaranone separated almost immediately. From benzene with charcoal treatment it formed pale yellow needles, m. p. 233° (Found: C, 66·0; H, 3·7; S, 12·25. C₁₄H₉O₂NS requires C, 65·85; H, 3·55; S, 12·25. C₁₄H₉O₂NS requires C, 65·85; H, 3·55;

S, 12.55%). 2-(1-Methyl-1: 2-dihydroquinolylidene)-2'-(3'-keto-2-methylbenzcoumarano-5': 4': 4: 5-thiazole) (XIII).—The coumaranone (258 mg.) and 2-methylthioquinoline methiodide (317 mg.) were dissolved by refluxing in ethyl alcohol (300 c.c.). Trichtylamine (2 drops) was then added, whereunon the dye separated. Boling was continued until the evolution of mercaptan had ceased (15 minutes), and the dye collected when cold and recrystallised from alcohol. It formed silky, red needles, m. p. 300° (Found : S, 8-15. $C_{24}H_{16}O_2N_2S$ requires S, 8-1%). It sensitised a silver chloride photographic number of the silver chloride photographic emulsion with maxima at 4850 and 5200 A.

KODAK LIMITED, WEALDSTONE, HARROW, MIDDLESEX.

[Received, December 8th, 1944.]